

## **AREA**

Ice Rink

**Base Building Area = 32,000** square feet

Future Expansion = 2,000 square feet

public open house

Option 3

Site Plan

## **Advantages of Proposed Location**

Significant cost savings, \$1.6 million

Proposed

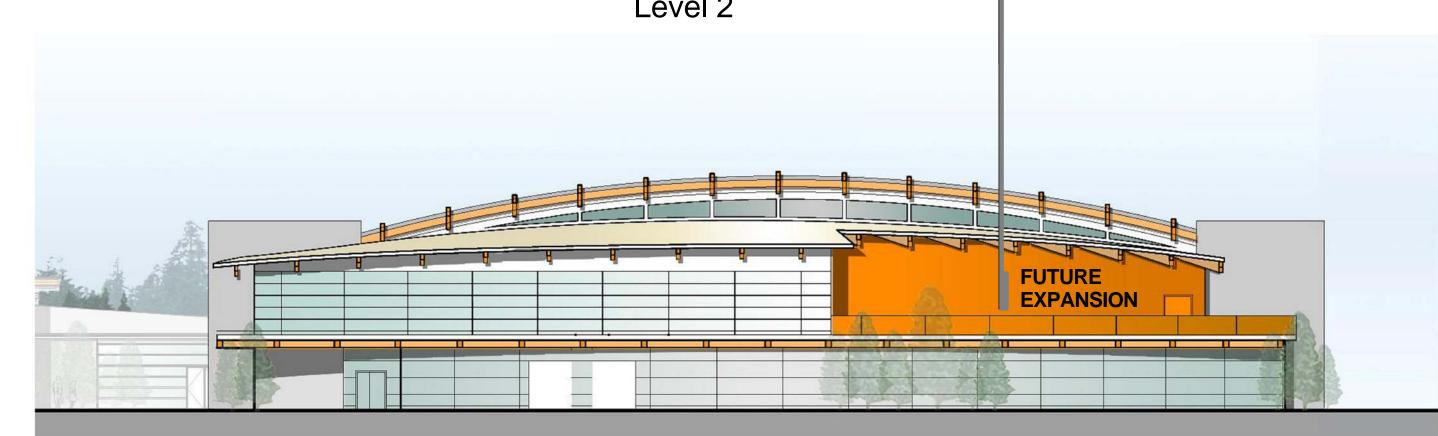
Proposed

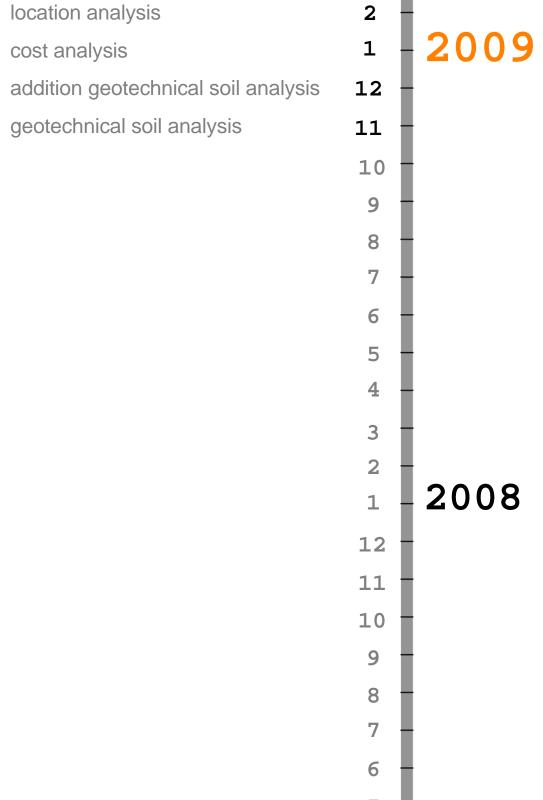
East Elevation


- May allow earlier construction of expansion space
- Shorter construction period
- Better relationship to the park: merges with topography
- Better relationship and scale with **Victoria Drive**
- Reduces visible height

## **Disadvantages of Proposed Location**

**Existing Centre closed for duration** of construction















2007