

# 2021 FEES & CHARGES Parks and Recreation

Special Board Meeting Monday, November 30, 2020



# Purpose





To seek the Park Board's approval of the 2021 Fees and Charges as submitted by Staff

# Summary



#### **Proposed User Fee Changes**

 2021 Fees and Charges propose an average increase of 2% across most service categories.

#### **Operating Budget Impact**

 The proposed fees and charges were considered in the development of the 2021 Proposed Operating Budget. User fee increases are expected to generate roughly \$745,000 - \$940,000 of incremental revenues.

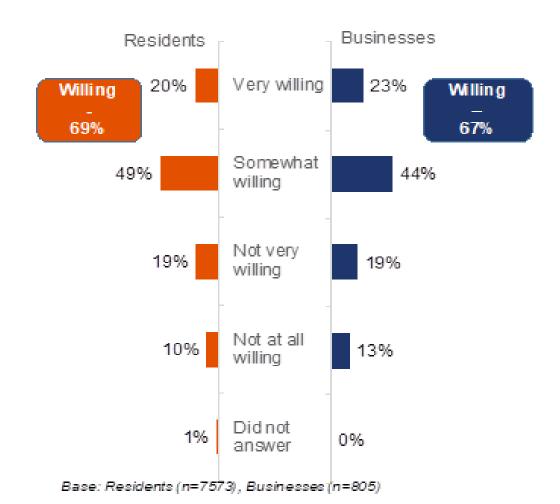
# Background



- The Park Board last updated its user fee policy as part of the 2020 Fees and Charges Board report.
- Approximately 32% of Park Board Operating Budget is funded by fees and charges (47% in 2020).
- As operating costs increase, increases to fees and charges help offset these costs to ensure high service levels are maintained.
- Residents support user fees as a means to balance the City's budget. The following were the top 3 responses from the budget engagement process when asked specifically their preference for balancing the budget:
  - Increase user fees for City services that currently have fees (51% on average)
  - Postpone infrastructure projects e.g. new amenities or major repairs (52%)
  - Introduce new user fees for some City services that currently have no fees (47%)

# Background





Would you be willing to pay more in user fees for the services you or your business use in order to maintain or improve them?

# Specific support for increasing user fees for services you or your business use:

- Over 2/3rds of residents and businesses surveyed are willing to pay more in user fees
- Businesses are somewhat more willing this year to pay these fees (67% vs 61%), while residents remain roughly the same (69% vs 71%)

# 2021 Fees & Charges - Summary



The below table summarizes the rate changes by area:

Area	Proposed Rate Increase (Pre-Tax)	Revenue to Park Board
Parking – Existing	Various	\$225,000 - \$300,000
Parking – Queen Elizabeth Park (New)	-	\$100,000 - \$130,000
Park Board Recreation Fees	\$180,000 - \$220,000	
Fees have been reviewed and increases are proposed in the COVID-19 related requirements for registration and reduced fagenerated by any one fee increase is challenging.		
Recreation Admissions & Passes	Most fees 2%	
Park Board Recreation Lessons and Programs	Most fees 2%	
Park Board Recreation Rentals - Indoors	Most fees 2%	
Park Board Recreation Rentals - Outdoors	Most fees 4%	
Regulation Golf and Pitch & Putt	2%	\$160,000 - \$180,000
Marinas	2%	\$60,000 - \$70,000
Destination Attraction Admissions and Event & General Permits	Most fees 2%	\$20,000 - \$40,000
Total		\$745,000 - \$940,000

The following slides provide further information on notable exceptions to the average 2% increase

# Paid Parking



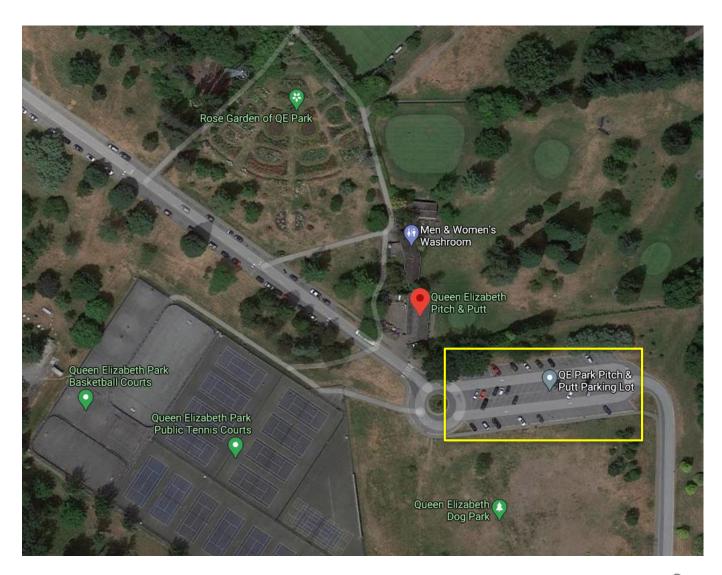
- Parking is expected to generate roughly \$7M in revenue for the Park Board
- Parking revenue supports other service areas in Parks and Recreation
- Proposed rate increases for 2021 as follows:

Area	Proposed Rate Increase (Post-Tax)
Hourly	\$0.00 - \$0.25
	(0% to 17%)
Daily	\$0.00 - \$2.40
Daily	(0% to 12%)
Monthly Annual and Sassanal	\$10.00 - \$44.23
Monthly, Annual and Seasonal	(2% to 25%)

# Paid Parking – Queen Elizabeth Park lot



- Currently Free parking
  - Other lots in park are paid parking
  - Occupied by more than park users
- Implement Pay Parking
  - Make consistent with other paid parking in park
  - Make lot more available to actual park visitors
  - New parking revenue ~
     \$100,000 to \$130,000



# Special Events & Filming



- Special Event Permits are proposed to increase by 2% on average
- Exceptions in the following areas:

Product	2021 Proposed Rate Increase (Pre-Tax)
Private Events	\$15 - \$124 (5%)
Filming/Photography	\$1 - \$90 (2% - 6%)




#### Recreation Admissions & Passes



- Drop-in and Flexipass fees proposed to increase by ~ 2%
- 10 tickets Public Skate Rental & Kerrisdale Play Palace 10-visit pass proposed to increase by 7% as part of a gradual transition to align to a 10% discount on 10 drop-in admissions
- Maple Grove Outdoor Pool drop-in admissions and child/youth/senior rates to increase by \$1 (last increase in 2018)
  - Propose \$1 increase per year to align with other standardized outdoor pool drop-in admission rates

Product	2020 Discount	2021 Discount	Target Discount
10-visit admission pass & Indoor Cycling 10-visit admission passes (discount compared to purchase of 10 drop-ins)	18%	16%	10%
Public Skate Rental 10 tickets & Kerrisdale Play Palace 10-visit pass (discount compared to purchase of 10 one-time fees)	20%	16%	10%



# Pool, Arena & Outdoor Sport Lessons and Programs



- Most proposed fees to increase by ~ 2%
- VAC Childminding strip tickets proposed to increase by 7% to align to discount structure with other 10visit pass discounts of 16% for 2021 (eventual target of 10%)
- Propose no increase for outdoor sport programming
- Child and Youth swim rates proposed to increase by 3% as part of multi-year plan to align pricing to current age-based discount policy (i.e. 30% discount for Youth)

Product	2020 Discount	2021 Discount	Target Discount
Child and Youth Swim Lessons – 30 mins (discount compared to adult lesson pricing)	30.6%	30.0%	30.0%
Child and Youth Swim – 45 mins (discount compared to adult lesson pricing)	34.3%	33.7%	30.0%

# Pool, Arena & Outdoor Sport Rentals



- No rate increases proposed for the following
  - Indoor & Outdoor pool rentals
  - Fitness studio & bleacher rentals
- Arena rentals & Racquet court fees proposed to increase by ~ 2%
- Proposed increases greater than 2% for the following:
  - Hockey Schools (5%)
  - Field, Turf & Outdoor court rentals (4%)



## Regulation Golf and Pitch & Putts





- Pitch & Putt courses are proposed to increase by 2%
  - Senior and Youth rates continue to align with age-based discount policy



#### **Destination Attraction**





- VanDusen Gardens, Bloedel Conservatory and Stanley Park Train
  - Most general admissions are proposed to increase by 2%
- Rentals:
  - Rentals are proposed to increase by 2% on average

## **Burrard Marina**



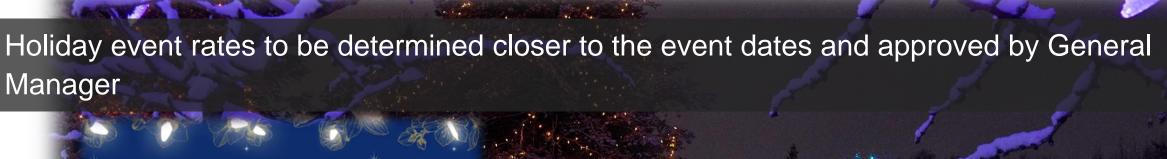


Burrard Marina - all rates are proposed to increase by 2%



# Holiday Events







# Summary



#### **Proposed User Fee Changes**

 2021 Fees and Charges propose an average increase of 2% across most service categories.

#### **Operating Budget Impact**

 The proposed fees and charges were considered in the development of the 2020 Proposed Operating Budget. User fee increases are expected to generate roughly \$745,000 - \$940,000 of incremental revenues.

#### Recommendation



THAT the Vancouver Park Board approve changes to the 2021 Fees and Charges, as summarized in the body of this report and detailed in Appendix A.